

REPLACEMENT

NOTICE:

When using a vise, do not overtighten it.

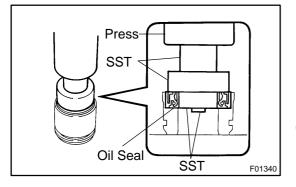
1. IF NECESSARY, REPLACE OIL SEAL

(a) Using SST, remove the oil seal from the bushing. SST 09612-24014 (09613-22011)

NOTICE:

Be careful not to damage the bushing. HINT:

As shown in the illustration, from the opposite side of SST confirm that its claws are firmly caught on the oil seal.



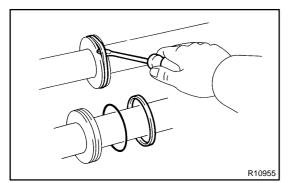


(c) Using SST, press in the oil seal.

SST 09950-60010 (09951-00210, 09951-00340, 09952-06010), 09950-70010 (09951-07100)

NOTICE:

Make sure that the oil seal is installed facing in the correct direction.

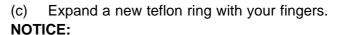


- 2. IF NECESSARY, REPLACE TEFLON RING AND O-RING
- (a) Using a screwdriver, remove the teflon ring and O-ring from the steering rack.

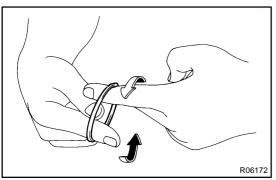
NOTICE:

Be careful not to damage the groove for the teflon ring.

(b) Coat a new O-ring with power steering fluid and install it to the steering rack.

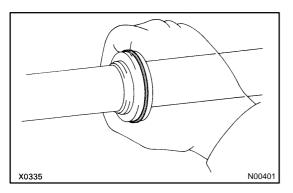


Be careful not to overexpand the teflon ring.



2002 ECHO (RM884U)

SR0ZR-02



- (d) Coat the teflon ring with power steering fluid.
- (e) Install the teflon ring to the steering rack and settle it down with your fingers.
- (f) Using a screwdriver, remove the 4 teflon rings from the control valve assembly.