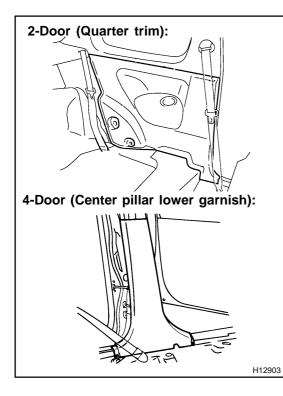
INSPECTION

BO2HI-02

- 1. PRETENSIONER IS NOT ACTIVATED
- (a) Perform a diagnostic system check (See page DI-239).

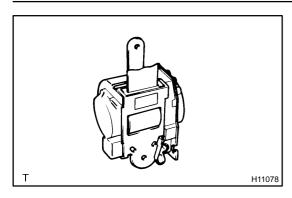


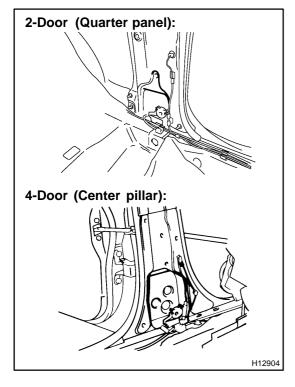
- (b) Perform a visual check which includes the following items with the front seat outer belt removed from the vehicle.
 - Check for cuts and cracks in, or marked discoloration on the quarter trim or center pillar lower garnish.
 - Check for cuts and cracks in wire harness, and for chipping in connectors.

2002 ECHO (RM884U)

 Check for deformation of the quarter panel or center pillar.

BODY - SEAT BELT PRETENSIONER





• Check for cuts and minute cracks in wire harness or marked discoloration on the front seat outer belt.

CAUTION:

For removal and installation of the front seat outer belt, see page BO-1 14 and BO-125.

Be sure to follow the correct procedure.

- 2. PRETENSIONER IS ACTIVATED
- (a) Perform a diagnostic system check (See page DI-239).
- (b) Perform a visual check which includes the following items with the front seat outer belt removed from the vehicle.
 - Check for deformation of the quarter panel or center pillar.
 - Check for damage on the connector and wire harness.