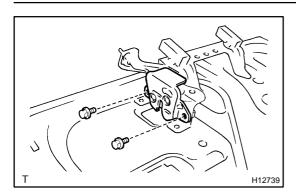
BO2UQ-02



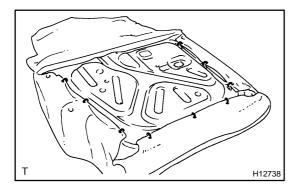
REASSEMBLY

1. INSTALL SEATBACK LOCK

- (a) Install the seatback lock to the seatback frame with the 2 bolts.
- (b) Use the same manner described above to the other side.

2. INSTALL SEATBACK FRAME

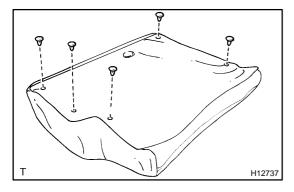
- (a) Install the seatback frame to the seatback cover with pad.
- (b) Instal the seatback lock knob holder and 2 headrest supports.



(c) Install the hog rings as shown in the illustration. HINT:

When installing hog rings, take care to prevent wrinkles as little as possible.

(d) Install the seatback lock knob.



- (e) Install the 5 clips.
- (f) Use the same manner described above to the other side.

2002 ECHO (RM884U)

Author: Date: 1428