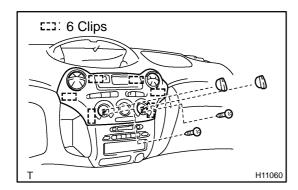
AC297-02



## **REMOVAL**

- REMOVE CLUSTER FINISH PANEL (Integration panel)
- (a) Using pliers, pull out the 2 knobs.

## HINT:

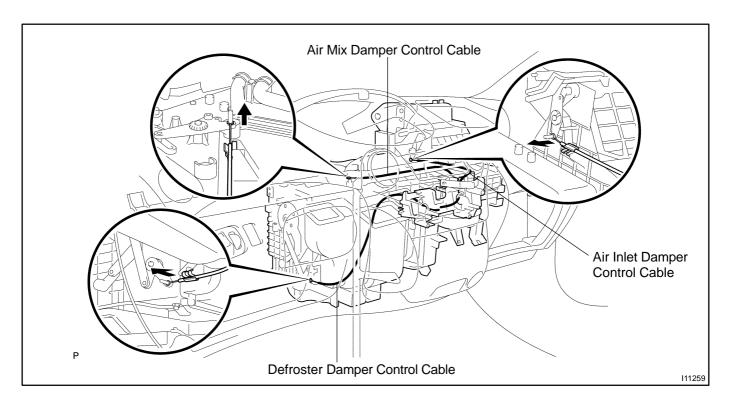
Cover the knobs with a cloth, when pulling the knobs.

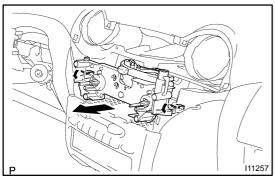
- (b) Remove the 2 screws.
- (c) Using a screwdriver, release the 6 fitting clips and pull out the cluster finish panel, then disconnect the connectors.

## HINT:

Tape the screwdriver tip before use.

- 2. REMOVE FRONT PASSENGER AIRBAG ASSEMBLY (See page RS-28)
- 3. REMOVE CLUSTER PANEL (Combination meter)
- 4. REMOVE COMBINATION METER
- 5. DISCONNECT HEATER CONTROL CABLES





6. REMOVE HEATER CONTROL ASSEMBLY

Release the 2 claws and pull out the heater control assembly.

2002 ECHO (RM884U)

Author: Date: 1527